Lifting Technology

Construction, Scaffolding and Furniture Lifts







Lifting technology going far

Flying high with Böcker innovations



Shortly after founding the Böcker company in 1958 the blacksmith Albert Böcker developed his first big innovation: the hydraulic inclined construction lift, which was later followed by the construction lift with knee joint. Henceforth roofers were in a position to comfortably transport roof tiles up to the roof ridge. Ever since we have been focusing our work on tailoring our products as precisely as possible to our customers' needs and setting higher and higher benchmarks in terms of quality and safety in the area of powered access.

For more than 60 years the construction sector has trusted the versatility and longevity of the original product and opted for the Böcker inclined lift with optional knee joint. However, lifting heavy and bulky loads is a challenge not only on construction sites but as well for removal companies. Böcker furniture lifts, equipped with rotatable furniture platforms with foldable flaps, offer low loading heights and a high ease of operation. We have as well designed the ideal platforms for transporting solar modules, scaffolding or windows. A Böcker inclined lift ensures a comfortable and safe lifting of any loads in all spheres of industry.

CONSTRUCTION LIGHT S



Maximum performance at material transport

For more than 60 years Böcker has offered powerful inclined lifts for the construction industry and having the largest product range worldwide. With its decades of experience in inclined lift technology, Böcker construction lifts provide outstanding quality in combination with maximum performance.





Construction Lift Top-Lift

- Lifting height up to 20 m
- Max. payload 250 kg
- Max. speed 40 m/min
- Easy assembly thanks to low deadweight



Construction Lift Simply

- Lifting height up to 20.8 m
- Max. payload 250 kg
- Max. speed 28 m/min
- Powerful petrol engine or electric motor
- Only 4.6 m² footprint, therefore suitable for use in very confined spaces



Construction Lift Junior

- Lifting height up to 24 m
- Max. payload 250 kg
- Max. speed 48 m/min
- Powerful petrol engines and/or electric motors
- Integrated knee joint (depending on model)
- Very easy to manoeuvre thanks to its low weight



Construction Lift Avario

- Lifting height up to 27.1 m
- Max. payload 270 kg
- Max. speed 50 m/min
- Powerful petrol engines and electric motors
- Integrated knee joint
- Stable towing characteristics thanks to compact dimensions and low centre of gravity

Construction Lift Top-Lift



Technical Data

Model	Top-Lift Standard	Top-Lift HighSpeed	
Payload [kg]	250	230	
Lifting speed [m/min]	34	20/40	
Lifting height max. [m]	20	20	
Rope length [m]	44	44	
Rope diameter [mm]	6	6	
Voltage [V/Hz]	230/50	230/50	
Control voltage [V]	24	24	
Weight of drive unit [kg]	54	54	



Tilting carriage







Accessories



Tilting bucket 80 litre (for tilting carriage only)



Sheet platform 90 x 15 x 220 cm



Solar platform standard



Universal platform 60 x 35 x 85 cm with protection grating

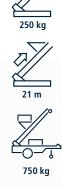


Universal platform comfort 70 x 44 x 70 cm



Platform $60 \times 85 \times 35 \text{ cm}$ with side-flaps

Construction Lift Simply





The universal inclined lift Simply combines attributes like good value for money with powerful design like no other high-quality lift. It is characterised in particular by its robust construction and easy operation. The extremely low space requirement and simple assembly make the Simply an all-rounder for all applications.



Footprint of only 4.6 m² enables use in very confined spaces





Advantages at a glance

- Can be used as a construction or furniture lift with a petrol engine or electric motor
- Extremely low clearance width and height thanks to compact design
- Easily manoeuvrable on site with a dead weight of only 750 kg
- For transport with almost any passenger car and an appropriate driving license
- Minimum required space on site due to small footprint of only 4.6 m²
- Optimum working radius of 360 degrees thanks to full-circle adjustable turntable lock
- Maximum reliability for any personnel thanks to simple, well-proven control technology
- Short setup times due to hydraulic lifting and/or extending of rails

Technical Data

Model	Simply
Payload [kg]	250
Permissible total weight [kg]	750
Permissible axle load [kg]	750
Driving licence class	В
Maximum carriage speed [m/min]	28
Total length [mm]	5,950
Total width [mm]	1,470
Package length [mm]	5,250
Track width [mm]	540
Extendable from - to [m]	5.15 - 20.80
Drive	Electric motor/petrol engine



Can be driven with driving licence class B



Powered by strong petrol engine or electric motor



Installation also on uneven ground

Construction Lift Junior, Junior 24e













Head piece wheels also laterally movable (optional)

The compact Junior construction lift is ideal for use in extremely confined spaces. In connection with the high load capacity of up to 250 kg and the new features such as the integrated or mechanically attachable buckle bar, the Böcker Junior is the ideal construction lifts for fast and efficient material transport wherever space is tight. After all, there is a good reason why the Böcker Junior series is one of the most sold appliances in the world in this performance class.

Vertically and horizontally adjustable guide rails for absolutely smooth running of rails and carriage

Rails made of high-grade aluminium alloy, torsion-free special profile

Large range of platforms to facilitate almost any application

Loading and unloading that is gentle to the back – Infinitely adjustable base extension (2 m) reduces manual handling

Retractable drawbar (standard) and retractable axles (option) ensure extreme compact manoeuvring dimensions



- Up to 24 m maximum lifting height
- 250 kg payload at hoisting speeds of up to 48 m/min
- Integrated knee joint with large adjustment range for optimum adaptation to the roof slope (only HD 24 K)
- Optionally available with Honda petrol engine, as hybrid with petrol/electric engine or Junior 24e with 8 kW strong E-motor and battery
- Chassis in special protective coating and with a particularly low centre of gravity for maximum stability when towing
- Motor easily accessible and therefore and assembled for easy maintenance
- Generously sized, lockable tool box (as standard)







Technical Data

Model	HD 18/0-5 unbraked	HD 18/0-5 braked	HD 18/0-5 braked	HD 21/0-6 braked	HD 24/0-7 braked	HD 24/0-7 braked	HD 24 K/0-7 braked
Payload max. [kg]	250	250	250	250	250	250	250
Permissible total weight [kg]	750	750	1,200	1,200	1,200	1,400	1,200
Permissible axle load [kg]	750	750	1,200	1,200	1,200	1,300	1,200
Driving licence class	В	В	B/B96/BE	B/B96/BE	B/B96/BE	B/B96/BE	B/B96/BE
Length to the eaves (with knee joint) [m]	-	-	-	-	-	-	18
Length on the roof [m]	-	-	-	-	-	-	5,8
Maximum carriage speed [m/min]	24/48	24/48	24/48	24/48	24/48	48	24/48
Total length [mm]	4,890	4,900	4,900	4,900	4,900	5,120	5,200
Total width [mm]	1,299	1,299	1,299	1,299	1,299	1,299	1,299
Package length [mm]	4,005	4,005	4,005	4,060	4,115	4,000	4,072
Track width [mm]	540	540	540	540	540	540	540
Extendable from - to [m]	4.0 - 17.8	4.1 - 17.8	4.1 - 17.8	4.1 - 20.9	4.1 - 23.7	4.1 - 23.7	4.1 - 20.0
Drive	Electric motor ¹⁾	Electric motor	Electric motor ¹⁾	Electric motor ¹⁾	Electric motor ¹⁾	E-motor / battery	Petrol engine

¹⁾ Petrol engine or combination petrol/electric engine optionally available (depending on model)

Construction Lift Avario



The Böcker Avario is a sophisticated inclined construction lift which combines compact design and high performance in an unrivalled machine. With a load capacity of up to 270 kg and a maximum extendable length of 27.1 m the lift is just as strong as classic trailermounted lifts. At the same time the Avario needs much less space thanks this its compact rail package. With a low centre of gravity and without a rear overhang, this lift convinces by its optimum driving characteristics.





- 27.1 m maximum transport height
- 270 kg payload
- Economical, powerful Honda drive motor
- optionally with additional 230 V electric motor
- Large tank for long operating hours
- Hoisting speed up to 50 m/min
- All motor functions can be operated from the outside, therefore removal of the hood is not necessary
- Chassis in special protective coating and with a particularly low centre of gravity got the highest possible driving stability
- Optimum overview of loads thanks to mechanical remote control (option)
- Integrated knee joint with large adjustment range for optimum adaptation to the roof slope

All rights reserved for changes.

Technical Data

Model	HD 27 K/0-7
Payload [kg]	270
Permissible total weight [kg]	1,900
Permissible axle load [kg]	1,800
Length to the eaves [m]	20.3
Length on the roof [m]	6.8
Driving licence class	B96 / BE
Maximum carriage speed [m/min]	50
Total length [mm]	5,800
Total width [mm]	1,599
Package length [mm]	4,850
Track width [mm]	540
Extendable from - to [m]	5.0 - 27.0
Drive	Petrol engine + Electric motor optional



Powerful manoeuvring drive (optional)



Fuel-efficient Honda petrol engine with large tank



Adjustable turntable with mechanical lock release mechanism

SCAFFOLDING LINES



Scaffolding Lift Junior G



200 - 250 kg







- Minimum required space, even while the machine is set up
- Fits through any narrow lane and even through standard-sized doors due to its retractable axle
- Retractable and removable ball-shaped coupling equally ensures extremely compact manoeuvring dimensions
- Transport with driving license B thanks to its considerably low dead weight (750 kg to 21 m)
- Easy manoeuvring and transport by almost any kind of passenger car
- Surpassing reliability as well as a maximum degree of operational convenience even for untrained personnel
- Powered by strong electric motors and/or petrol engines
- Payload of 200 kg with scaffolding platform or 250 kg with universal platform in combination with carriage speeds up to 48 m/min
- All functions fully hydraulic, extension and load winch with automatic slack rope safety device for a safe and easy operation



Technical Data

Model	HD 18/0-5 unbraked	HD 18/0-5 braked	HD 18/0-5 braked	HD 21/0-6 braked	HD 21/0-6 braked	HD 24/0-7 braked
Payload [kg]	200/250 kg	200/250 kg	200/250 kg	200/250 kg	200/250 kg	200/250 kg
Permissible total weight [kg]	750	750	1,100	750	1,100	1,200
Driving license class	В	В	B/B96/BE	В	B/B96/BE	B/B96/BE
Dimensions						
Total length: Retracted for manoeuvring [mm] Extended for transport [mm]	4,320 4,890	4,320 4,900	4,320 4,900	4,320 4,900	4,320 4,900	4,320 4,900
Total width: Retracted for manoeuvring [mm] Extended for transport [mm]	870 1,299 ²⁾	890 1,299 ²⁾	890 1,299 ²⁾	890 1,299 ²⁾	890 1,299 ²⁾	890 1,299 ²⁾
Guide rails: Package length [mm] Track width [mm]	4,005 540	4,005 540	4,005 540	4,060 540	4,060 540	4,115 540
Extendable from - to [m]	4.1 - 17.8	4.1 - 17.8	4.1 - 17.8	4.1 - 20.9	4.1 - 20.9	4.1 - 23.7
Drive	Electric motor ¹⁾	Electric motor	Electric motor ¹⁾	Electric motor	Electric motor ¹⁾	Electric motor ¹⁾

¹⁾ Petrol engine or combination petrol/electric engine optionally available (depending on model)

2) 1.270 mm standard axle



Effective and flexible

The Böcker Junior G scaffolding lift is the result of decades of experience in the sector of construction lifts. With its small dimensions and minimal required space, it was developed specifically for the use on narrow construction sites. Thanks to its low dead weight the lift can be pulled by almost any passenger car.



Mechanical remote control



Electric motor



Retractable axle, manoeuvring width 0.89 m (optional)



Platform equipped with storage trays for small parts



Petrol engine with electric starter (optional)



Large lockable toolbox



Integrated and protected lights



Adjustable turntable



Retractable drawbar



FURNITURE S

Maximum versatility at furniture transport

Böcker inclined elevators have been essential for a safe and rapid transport of furniture. Thanks to robust workmanship and reliable technology our products are distinguished by their high durability. Whether extremely compact or up to a conveyance height of $55 \text{ m} - \text{B\"{o}}\text{cker}$ has the right machine for every purpose.





Furniture Lift Top-Lift

- Lifting height up to 20 m
- Max. payload 250 kg
- Max. speed 40 m/min
- Fast transport, easy assembly



Furniture Lift Avario

- Lifting height up to 26 m
- Max. payload 400 kg
- Max. speed 50 m/min
- Powerful petrol engines with noise protection hoods
- Comfortable driving characteristics thanks to its compact dimensions and low centre of gravity





Furniture Lift Simply

- Lifting height up to 21 m
- Max. payload 250 kg
- Max. speed 28 m/min
- Powerful petrol engine or electric motor
- Thanks to its 4.6 m² footprint it can be used in a very confined space

Furniture Lift Junior

- Lifting height up to 24 m
- Max. payload 250 kg
- Max. speed 48 m/min
- Powerful petrol engines and/or electric motors
- Retractable axles (optional)
- Especially easy to maneuvre thanks to its low weight



Furniture Lift Arriva

- Lifting height up to 36 m
- Max. payload 400 kg
- Max. speed 50 m/min
- Powerful petrol engines with noise protection hoods
- Particularly robust and reliable up to great heights



Furniture Lift Agilo

- Lifting height up to 55 m
- Max. payload 400 kg
- Max. speed 60 m/min
- Hydraulic outriggers ensure a fast and safe set-up

Furniture Lift Top-Lift

The Top-Lift is the lightweight and economical furniture lift from Böcker. It impresses most of all by its fast transport and easy assembly. The light aluminium rails are simply screwed together, and the lift can then be easily installed thanks to its low weight. The drive unit is conveniently hooked in from the front side. The low dead weight and automatic locking function provide additional convenience.



- Lifting height up to 20 m
- Max. payload up to 250 kg
- Easy assembly due to low dead weight of the components
- Minimum required space, therefore ideal for transport on truck
- Convenient installation of the drive unit from the front
- Assembly without any tools
- Easy-maintenance drive unit
- Plug-in electrical cables
- Easy operation from the ground and from head piece
- Smooth-starting function for gentle furniture transportation
- Firm stand due to large foot plates
- Slack-rope device extends service life of hoisting rope
- Furniture platform rotating and extendible or only extendible
- Strong, plug-in type side flaps made of side wall profiles
- Telescopic outriggers for easy adjustment of platform inclination
- Extensive range of accessories available



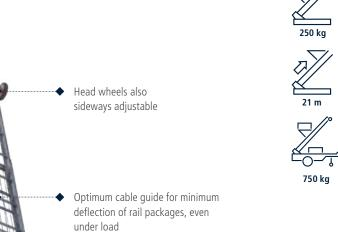
Technical Data

Modell	Top-Lift 236 MV
Payload [kg]	250
Lifting speed [m/min]	0 - 36
Lifting height max. [m]	20
Rope diameter [mm]	6
Voltage [V/Hz]	230/50
Control voltage [V]	24
Weight of drive unit [kg]	54



Easy installation of drive unit

Furniture Lift Simply



Vertically and horizontally adjustable guide rails for an absolutely quiet rail

Towbar with ball coupling and wheel mounted on the rail package

and carriage operation

The Simply universal inclined elevator combines the attributes good, cheap and powerful as no other highquality elevator model and is characterised in particular by its robust build quality and simple operation. The extremely small footprint and its simple set up make the Simply an all-rounder for all applications.

in the chassis



Footprint of only 4.6 m² enables use in very confined spaces





Advantages at a glance

- It can be used as a building or furniture elevator with a petrol engine or electric motor
- Extremely low width and height clearance thanks to its compact design
- With just 750 kg net weight, it is especially easy to maneuvre at the place of use
- It can be transported with almost every car and a class B driver's license
- It requires little space at the place of use thanks to its small footprint of only 4.6 m²
- Optimum working radius of 360 degrees by fully adjustable turntable
- Maximum reliability even for inexperienced personnel thanks to simple control technology
- Short set up times through hydraulic raising or extending of the rails

Technical Data

Model	Simply
Payload [kg]	250
Permissible total weight [kg]	750
Permissible axle load [kg]	750
Driving licence class	В
Maximum carriage speed [m/min]	28
Total length [mm]	5,950
Total width [mm]	1,470
Package length [mm]	5,250
Track width [mm]	540
Extendable from - to [m]	5.15 - 20.80
Drive	Electric motor / Petrol engine



Can be driven with driving licence class B



Powered by strong petrol engine or electric motor



Installation also on uneven ground

Furniture Lift Junior, Junior 24e














The towbar can be pushed in to reduce the maneuvering length

- Up to 24 m maximum lifting height
- 250 kg payload at lifting speeds of up to 48 m/min
- Optionally available with Honda petrol engine, as hybrid with petrol/electric engine or Junior 24e with 8 kW strong E-motor and battery
- Chassis in special protective coating and with particularly low center of gravity for the highest driving stability
- Motor easily accessible and therefore especially maintenance friendly
- Stable guide rails made of special aluminium compact design for working in confined spaces
- Width clearance of 0.89 m thanks to optional retractable axles
- Galvanised and retractable outriggers ensure a safe and simple set up of the elevator
- Optional electro-hydraulic operation with start/stop function when equipped with electric engine







Technical Data

	IID 40/0 F						
Model	HD 18/0-5 unbraked	HD 18/0-5 braked	HD 18/0-5 braked	HD 21/0-6 braked	HD 21/0-6 braked	HD 24/0-7 braked	HD 24/0-7 braked
Payload [kg]	250	200/250	250	250	250	250	250
Permissible total weight [kg]	750	750	1,200	750	1,200	1,300	1,400
Permissible axle load [kg]	750	750	1,100	750	1,100	1,200	1,300
Driving licence class	В	В	B/B96/BE	B/B96/BE	B/B96/BE	B/B96/BE	B/B96/BE
Maximum carriage speed [m/min]	24/48	24/48	24/48	24/48	24/48	24/48	48
Total length [mm]	4,980	4,980	4,980	4,980	4,980	4,980	5,120
Total width [mm]	1,299	1,299	1,299	1,299	1,299	1,299	1,299
Package length [mm]	3,855	3,855	3,855	3,910	3,910	3,965	4,000
Track width [mm]	540	540	540	540	540	540	540
Extendable from - to [m]	4.0 - 17.8	4.1 - 17.8	4.1 - 17.8	4.1 - 20.9	4.1 - 20.9	4.1 - 23.7	4.1 - 23.7
Drive	Electric motor ¹⁾	Electric motor	Electric motor ¹⁾	Electric motor	Electric motor ¹⁾	Electric motor ¹⁾	E-motor / battery

¹⁾ Petrol engine or combination petrol/electric engine optionally available (depending on model)

Furniture Lift Avario



The Böcker Avario is a very modern furniture lift, compact design and high performance is combined in an unmatched way. With up to 400 kg payload and 26 m maximum extension length, the machine is just as strong as classic furniture lifts. But thanks to its compact rail package, the Avario needs much less space in the place of use. With a lower centre of gravity and without a rear overhang the elevator provides optimum driving characteristics.

Towing device

adjustable

optional height





- Economical Honda-drive engine
- Large tank for long operating times
- Lifting speed of up to 50 m/min
- All functions of the engine are operated from outside, therefore no removal of the hood is required
- Motor easily accessible and therefore especially maintenance friendly
- No rear overhang and a lower centre of gravity ensure optimum driving characteristics
- Wear resistant, interlocking drive (optional) ensures precise positioning in the place of use
- Galvanised and adjustable outriggers ensure the stability of the elevator
- Optional electro-hydraulic operation with start/stop function when equipped with electric engine

Technical Data

Model	HD 26/1-7 LH
Payload [kg]	400
Permissible total weight [kg]	1,900
Permissible axle load [kg]	1,800
Driving licence class	B96 / BE
Maximum carriage speed [m/min]	50
Total length [mm]	5,800
Total width [mm]	1,599
Package length [mm]	4,850
Track width [mm]	540
Extendable from - to [m]	5.0 - 26.0
Drive	Petrol engine / Additional electric engine



Electrical operation with creep speed (optional)



Interlocking, high-performance self-propelled drive (optional)



Adjustable turntable with mechanically releasable lock

Furniture Lift Arriva









Optimum cable guide for minimum deflection of rail packages, even under load

Rails made of high-strength aluminium alloy, torsion resistant hollow chamber profile

Vertically and horizontally adjustable guide rails for an absolutely quiet rail and carriage operation

Large, flat furniture platform with folding side walls (90° / 180°), optional rotating and pull-out

The Arriva is the classic of the Böcker furniture elevators. Due to continuous improvement and innovation, the Arriva is a modern and efficient furniture lift which provides reliable operation for all future projects. Thanks to its powerful drive motors the Arriva raises loads up to 400 kg and reaches an average speed of up to 60 m/min.

> Lighting firmly integrated in the chassis

unloading thanks to the infinitely adjustable pullout extension



- Depending on the model, up to 36 m maximum lifting height
- Max. payload 400 kg
- Powerful and reliable drive motors
- Engine installed easily accessible, i.e. particularly maintenance-friendly
- Rail package made of high strength special alloy aluminium
- Considerable weight reduction thanks to torsion-resistant extruded rail profiles
- Low-wear positive-fit drive system (optional) ensures an exact positioning on site
- Galvanised and easily adjustable outriggers guarantee the stability of the elevator
- Optional electro-hydraulic operation with start/stop function when equipped with electric engine



Technical Data

HD 26/1-6 LH	HD 30/1-7 LH	HD 34/1-8 LH	HD 37/2-8 LH
400	400	400	400
1,8001)	1,8001)	2,2401)	2,300
1,8001)	1,8001)	2,2401)	2,300
B96 / BE	B96 / BE	B96 / BE	B96 / BE
45	45	45	45
7,150	7,200	7,250	8,550
1,650	1,650	1,760	1,7601)
5,360	5,415	5,470	6,810
540	540	540	540
25.76	29.77	33.10	36.48
Petrol engine / Additional electric engine	Petrol engine / Additional electric engine	Petrol engine / Additional electric engine	Petrol engine / Additional electric engine
	400 1,800 ¹⁾ 1,800 ¹⁾ B96 / BE 45 7,150 1,650 5,360 540 25.76 Petrol engine /	400 400 1,800¹¹ 1,800¹¹ 1,800¹¹ 1,800¹¹ 1,800¹¹ 1,800¹¹ B96 / BE B96 / BE 45 45 7,150 7,200 1,650 1,650 5,360 5,415 540 540 25.76 29.77 Petrol engine / Petrol engine /	400 400 400 1,800¹¹ 1,800¹¹ 2,240¹¹ 1,800¹¹ 1,800¹¹ 2,240¹¹ B96 / BE B96 / BE B96 / BE 45 45 45 7,150 7,200 7,250 1,650 1,650 1,760 5,360 5,415 5,470 540 540 540 25.76 29.77 33.10 Petrol engine / Petrol engine / Petrol engine /

^{1) 2,300} kg with maneuvering drive



Electronic control with creep speed (optional)



Powerful Honda engines ensure maximum performance values



Optional hydraulic live ring adjustment

Furniture Lift Agilo







The Agilo is a powerful combination of lift and vehicle. At the point of use, the elevator can be set up in a few minutes. The Agilo elevator series consists of 6 models, which provide a conveyance height of up to 55 m and possible payloads of up to 400 kg. The elevators are driven by the powerful PTO auxiliary drive as standard. A Honda petrol engine or electric motor are optionally available. The high-quality aluminium rail profile ensures reliable stability and durability. Thanks to the pull-out extensions, the Agilo has an extremely comfortable and particularly backfriendly loading height. The especially quiet carriage running treats the load with care and ensures less wear of the rail package.





Technical Data

Model	HL 27/1-6 LH	HL 30/1-7 LH	HL 34/1-8 LH	HL 37/2-8 LH	HL 42/2-9 LH	HL 55/2-9 LH
Extension length [m]	26.60	30.20	33.60	36.90	41.90	54.90
Payload [kg]	400	400	400	400	400	400
Package length [m]	5.40	5.41	5.57	6.81	7.37	9.70
Authorised total weight [t]	3.5	3.5	3.5	4.5	6.5	8.5
Driving licence class	В	В	В	C1	C1	C1
Total length [m]*	5.60	5.60	5.60	6.80	7.50	9.75
Overall width [m]*	1.85	1.85	1.85	2.10	2.10	2.10
Headroom [m]*	2.83	2.83	2.85	3.20	3.30	3.90
Rail speed [m/min]	55	55	55	55	55	55
Authorised working angle [Degrees]	30 - 87	30 - 87	30 - 87	30 - 87	30 - 87	30 - 87

^{*}Depends on national requirements and configuration of the carrier





Mobile, powerful and economical

The Agilo offers a large range of serial and optional equipment. E.g., the serial equipment includes hydraulic outriggers and an extendible lower extension ensuring a low loading height. The flat furniture platform takes up even bulky removal items thanks to its large surface. Its lateral flaps are foldable by 90° or 180° and can even be detached. As an option we offer rotatable and extendible platforms and platforms with an infinitely adjustable spindle easing an absolutely horizontal furniture transportation.



Infinitely adjustable turntable with mechanically releasable lock



Optional front hydraulic outriggers pull-out



Large and flat loading surface on the platform



Ground-level loading possible thanks to infinitely extendible lower extension.



Additional 230 V electric motor (optional)



Control stand of hydraulic outriggers



Hydraulic outriggers mechanically extendable and 60° swivelling



Optional mode by remote control



Operation above at the head



Operation below via operating buttons with 4 m



Böcker Maschinenwerke GmbH

Lippestr. 69-73 59368 Werne Fon +49 2389 79890 Fax +49 2389 79899000 info@boecker.de

www.boecker.de

Böcker Belgium N.V.

Boomsesteenweg 101 2630 Aartselaar Fon +32 3 4576241 Fax +32 3 4576242 info@boecker.be

Böcker France SAS

5, rue Maximilien Robespierre 93130 Noisy-le-Sec Fon +33 1 48406767 Fax +33 1 48406768 info@boecker.fr

Böcker Italia S.r.l.

Sede Legale:
Corso Porta Nuova 11
37122 Verona (VR)
Sede Operativa/Amministrativa:
Via delle Nazioni 6
37012 Bussolengo (VR)
Fon +39 45 8780399
Fax +39 45 8780420
info@boecker.it

Böcker Nederland B.V.

De Geerden 22 5334 LE Velddriel Fon +31 418 571444 Fax +31 418 635222 info@boecker.nl

Böcker Schweiz AG

Industriestr. 17 4800 Zofingen Fon +41 62 7976262 Fax +41 62 7976268 info@boecker.ch

Boecker UK Limited

Unit B Grazebrook Industrial Park Hulbert Drive, Dudley West Midlands UK-DY2 0XW Fon +44 1384 476580 info@boecker.co.uk